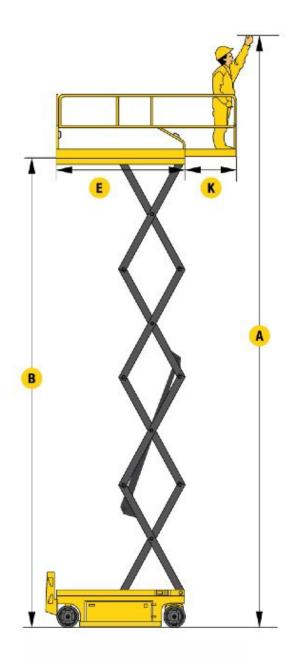
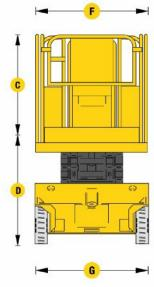


Technical Specifications

Dimensions	MPD.1012
A — Working Height	10,00 m
B — Platform Height— lifted	8,00 m
D —Platform Height— Lowered	1,40 m
D+C— Height—Stowed folding guardrails	2,50 m
Height—Stowed rails folded	1,85 m
C—Guardrail Height	1,10 m
ExF — Platform Dimensions	2,30 x 1,15 m
K- Extension Deck	1,00 m
G — Platform Width	1,15 m
L— Total Length	2,50 m
J – Wheelbase	1,90 m
Ground Clearance — Center	10 cm
Ground Clearance with pothole guards deployed	1,90 cm
Productivity	
Lift Capacity	400 kg
Extension Deck Capacity	120 kg
Maximum Platform Occupancy	2
Raise / Lower Speed	45 / 55 sn
Weight	2300 kg
Grade ability	%20
Drive Speed (Raised / Stowed)	0,8 / 2,4 km
Tyres—Solid non-marking	381×127 mm
Turning Radius	2500 mm
Power	
Power Source	24 V Battery
Lifting System / Drive Type	24 V Battery
Battery	4x6V 242 Ah
Charger	24V 30 Ah









Self Propelled Scissor Lift

(€ MPD. 1012

Measurements

- 10,0 m working height
- 400 kg lifting capacity

Platform

- 2,30x1,15 m platform
- 1,0 m deck extension

Lifting Type

24V Battery

Drive Type

24V Battery

Optional

- Airline to platform
- AC Power on the platform
- Platform work lights
- Special customer paint

Platform

- Roll-out deck extension
- Drivable at full height
- Fold down handrails
- Self lock gate on platform
- Removable platform console box
- Lanyard attach points
- Full proportional drive joystick control
- Proportional lift/lower speed control
- Overload sensor

Power and Transmission

- 4x6V 242 Ah deep cycle batteries
- Swing-out battery/electrical compartment doors
- 30 Amp automatic battery charger
- Charger protection with data charging data details
- Dual motor direct hydraulic front wheel drive & steer
- 2WD
- Dual rear wheel automatic hydraulic brakes
- Emergency brake release

Functional Equipment & Accessories

- Automatic pothole protection system
- Emergency lowering system
- On-board diagnostic system
- Battery condition indicator
- Hour meter
- Lubrication free scissor arm bushing
- Scissor maintenance bar
- Cylinder holding valve
- Manual descent
- Horn
- Non-marking solid tyres
- Slope motion cut out
- All motion alarm
- Descent alarm
- Tie down lugs
- Forklift pockets
- Tilt level sensor with audible alarm

ONDLIFT Mak. San. Tic. Ltd. Şti

Factory: Organize Sanayi Bolgesi 2004 Cad. No: 4

Turgutlu/Manisa/TURKEY

Showroom: İmes San. Sit. C.302 Sk. No:13

Y.Dudullu/Umraniye/Istanbul/TURKEY

Tel: 0090 236 332 5050 ondlift@ondlift.com



Product specifications are subject to change without any notice or obligation. The photographs and/or drawing in this documents are for illustrative purpose only. All productions of OndLift, manufacturing for CE standards.

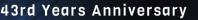












Önder Lift Çelik