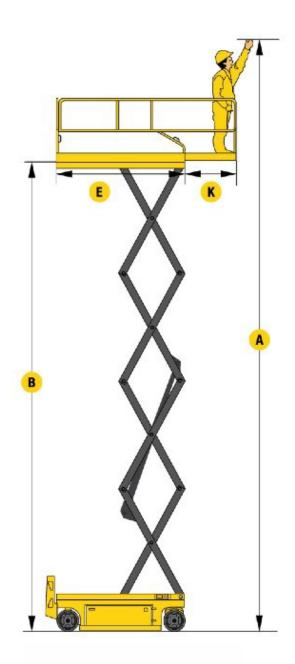
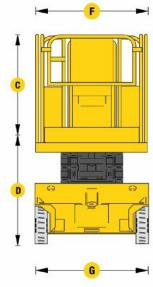


# **Technical Specifications**

Dimensions	MPD.1615
A — Working Height	16,00 m
<b>B</b> — Platform Height— lifted	14,00 m
<b>D</b> —Platform Height— Lowered	1,80 m
D+C— Height—Stowed folding guardrails	2,90 m
Height—Stowed rails folded	2,25 m
<b>C</b> —Guardrail Height	1,10 m
ExF — Platform Dimensions	3,40 x 1,50 m
K- Extension Deck	1,20 m
<b>G</b> — Platform Width	1,50 m
L— Total Length	3,55 m
<b>J</b> – Wheelbase	2,42 m
Ground Clearance — Center	20 cm
Productivity	
Lift Capacity	400 kg
Extension Deck Capacity	120 kg
Maximum Platform Occupancy	3
Raise / Lower Speed	110 / 120 sn
Weight	5600 kg
Grade ability	%20
Drive Speed (Raised / Stowed)	0,8 / 2,4 km
Tyres—Solid non-marking	650×100 mm
Turning Radius	5000 mm
Power	
Power Source	48 V Battery
Lifting System / Drive Type	48 V Battery
Battery	48V 400Ah
Charger	48V 60 Ah









## **Self Propelled Scissor Lift**

# MPD. 1615

## Measurements

- 16,0 m working height
- 400 kg lifting capacity

## **Platform**

- 3,40x1,50 m platform
- 1,20 m deck extension

## Lifting Type

48V Battery

## **Drive Type**

48V Battery

## **Optional**

- Airline to platform
- AC Power on the platform
- Platform work lights
- Special customer paint
- **Hydraulic Outriggers**

## **Platform**

- Roll-out deck extension
- Drivable at full height
- Fold down handrails
- Self lock gate on platform
- Removable platform console box
- Lanyard attach points
- Full proportional drive joystick control
- Proportional lift/lower speed control
- Overload sensor

### **Power and Transmission**

- 48V 400 Ah tractional batteries
- Swing-out battery/electrical compartment doors
- 60 Amp automatic battery charger
- Charger protection
- Dual motor direct hydraulic front wheel drive & steer

2WD

- Dual rear wheel automatic hydraulic brakes
- Emergency brake release

## **Functional Equipment & Accessories**

- **Emergency lowering system**
- On-board diagnostic system
- Battery condition indicator
- Hour meter
- Lubrication free scissor arm bushing
- Scissor maintenance bar
- Cylinder holding valve
- Manual descent
- Horn
- Non-marking solid tyres
- Slope motion cut out
- All motion alarm
- Descent alarm
- Tie down lugs
- Forklift pockets
- Tilt level sensor with audible alarm

## ONDLIFT Mak. San. Tic. Ltd. Şti

Factory: Organize Sanayi Bolgesi 2004 Cad. No: 4

Turgutlu/Manisa/TURKEY

Showroom: İmes San. Sit. C.302 Sk. No:13

Y.Dudullu/Umraniye/Istanbul/TURKEY

Tel: 0090 236 332 5050 ondlift@ondlift.com


Product specifications are subject to change without any notice or obligation. The photographs and/or drawing in this documents are for illustrative purpose only. All productions of OndLift, manufacturing for CE standards.











Önder Lift Çelik